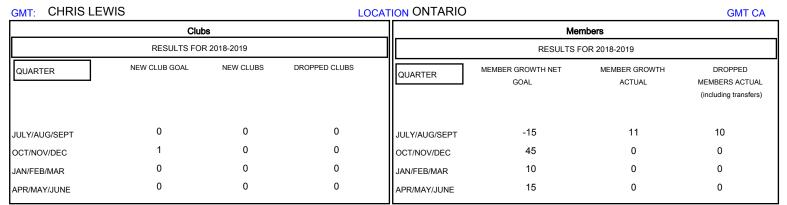
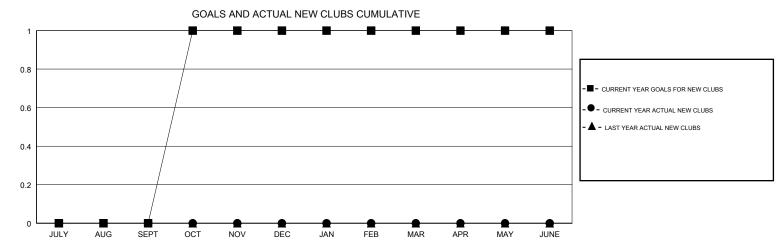


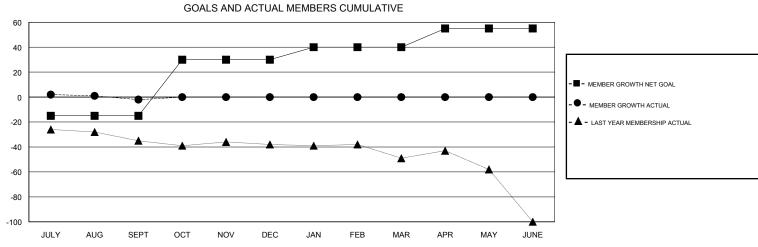
MONTHLY MEMBERSHIP PROGRESS REPORT

District A 9

Results as of: 09/30/2018







DROPPED CLUBS: 0 DROPPED MEMBERS		4 CLUBS OF 44 ADDED 1 OR MORE NEW MEMBERS	GENDER DISTRIBUTION MALE 849 (73.76%) FEMALE 302 (26.24%) Women Percentage Fiscal Year Goal: 25%	
DECEASED	3	CLICK HERE FOR CUMULATIVE MEMBERSHIP DATA	TOTAL FAMILY UNIT MEMBERS	231
CLUB CANCELLED	0			118
OTHER	7		FAMILY MEMBERS PAYING HALF DUES	110
TOTAL	10		1	